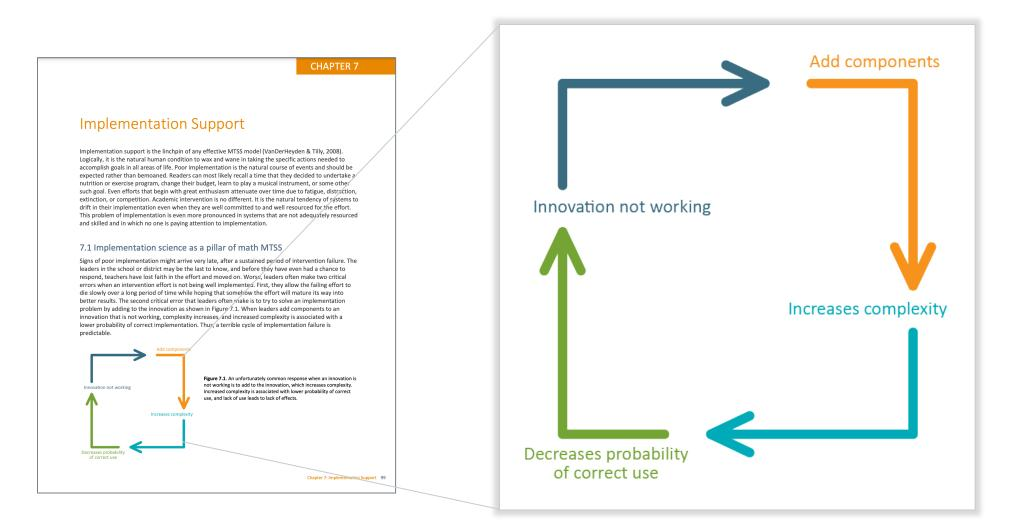


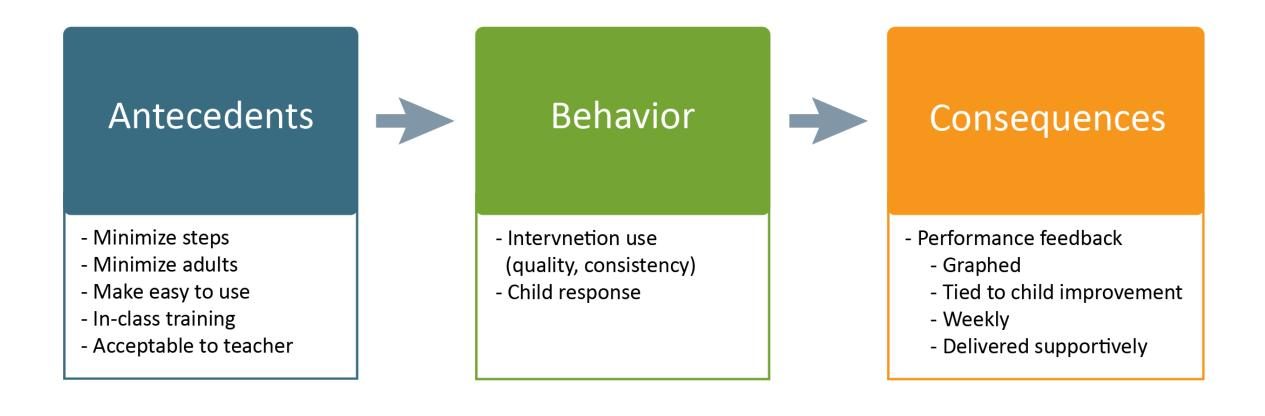
Coaching Feedback Loop Supporting your success



Typical education approach



Implementation is a BEHAVIOR



Antecedents

Improve efficiency to minimize number needed

- Use of screening rules to minimize over-identification of students for more intensive instruction
- Use of implementation support in classes using classwide intervention to avoid over-identification of students for more intensive instruction



Antecedents

Minimize complexity

- Assessments are brief, with standard instructions printed on each
- Scoring is answers correct and answer keys are provided
- Assessment data interpretation is automated
- Intervention protocols are scripted
- All materials needed to implement intervention are provided



Antecedents

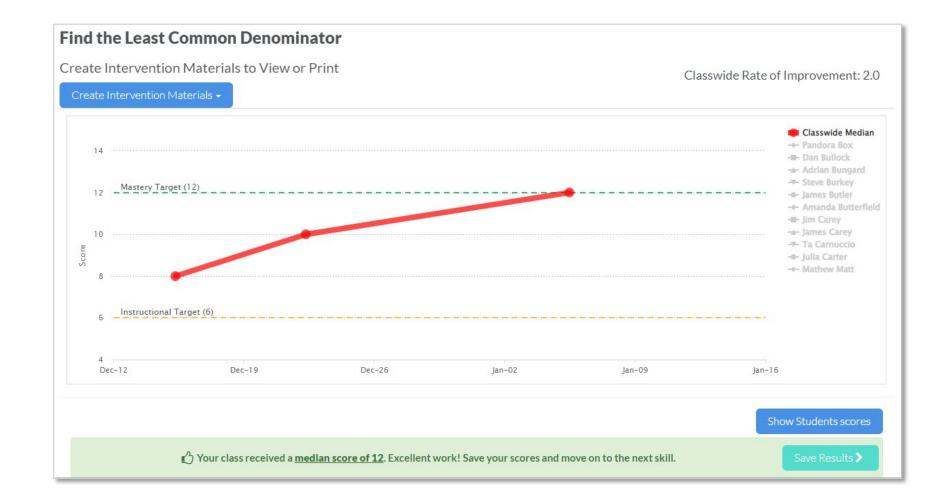
Improve teacher skill to implement

- Training is embedded in SpringMath with brief "just-in-time" videos explaining how to complete each recommended step
- Support portal contains materials, training videos, and guidance on specific questions that might arise
- Onboarding training is required and positions teams to implement
- Virtual and on-site training support is available at an added cost



Automated data interpretation recommending next action

- Following each score entry, performance is summarized
- Next action is recommended



Frequent, sensitive feedback on learning gains

Coach dashboard

- Gains at the school, grade, class, and student level
- Harvested and updated with assessment that occurs as part of the intervention

Teacher dashboard

- Gains at class and student level
- Harvested and updated with assessment that occurs as part of the intervention

Teacher (Group)	Total Students in Interventions	Most recent score entry	Intervention Progress	Intervention Consistency
D User (Group 01#1 (Courseld- SectionId))	13	05/14/2018	Intervention Skill 9 of 10	76% 13 of 17 weeks with scores
D User (Group 01#2 (Courseld- SectionId))	13	05/10/2018	Intervention Skill 9 of 10	75% 12 of 16 weeks with scores
D User (Group 01#3 (Courseld- SectionId))	14	05/11/2018	Intervention Skill 9 of 10	82% 14 of 17 weeks with scores
lndividual Interventio	ns			
Teacher (Group)		Current Intervention	Most recent score entry	Intervention Consistency
D User (Group 01#1 (Courseld-Sect	ionId))			
Connelly, Margaretta 1234		Sums to 20	N/A	0%

Guidance to enable performance feedback

- Sensitive implementation metrics are tracked and summarized in the coach dashboard so coaches can understand what actions are occurring and with what results
- Recommendations to provide in-class coaching or consultation with the teacher is suggested for classes and students who are not showing expected progress
- Coach and teacher dashboards can be used to guide data team meetings



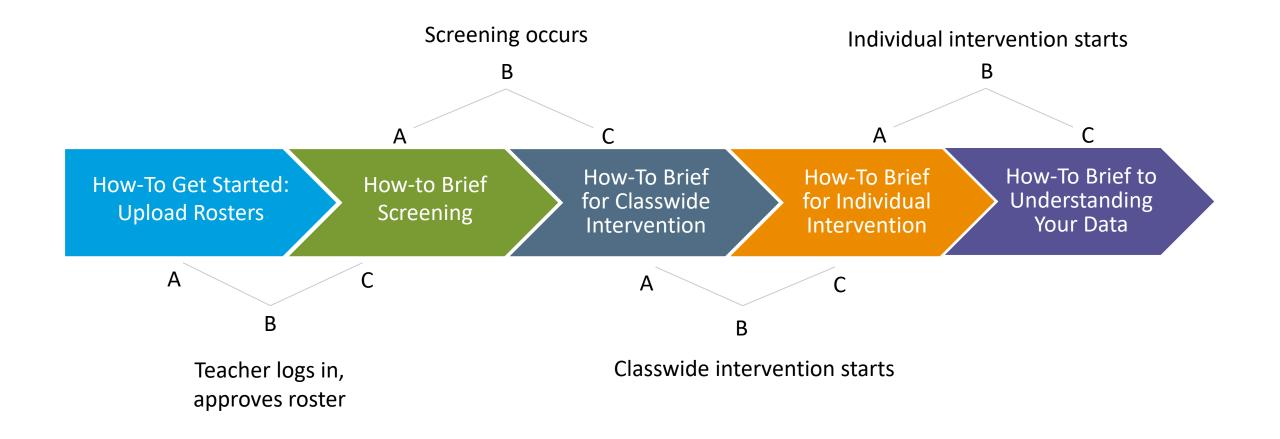
Program evaluation

Automated and provides effects by dosage of SpringMath to enable more effective implementation



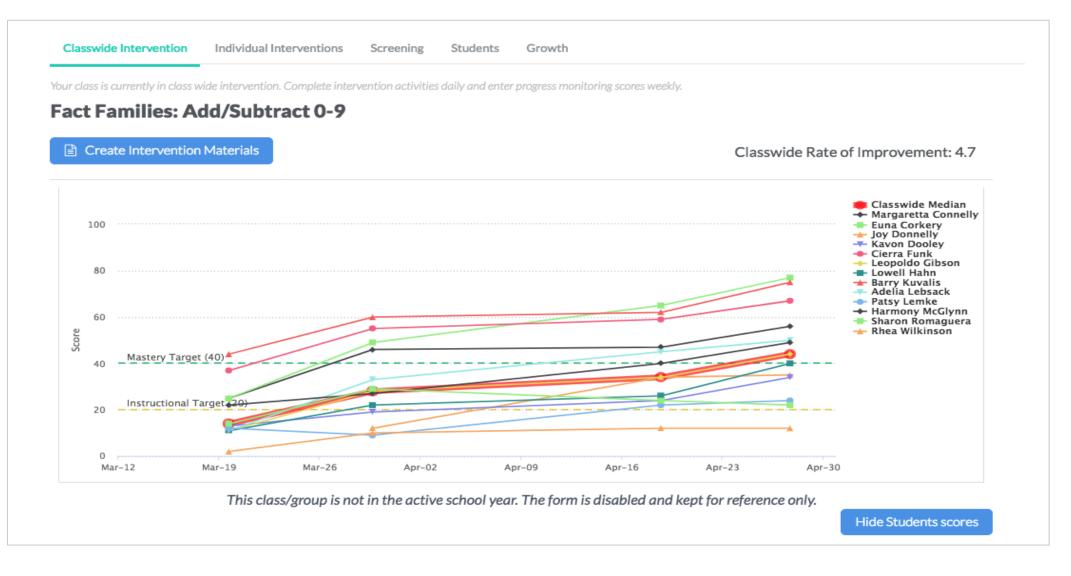
Behavior chains are useful

(Don't ask teachers to do too much in a single step.)



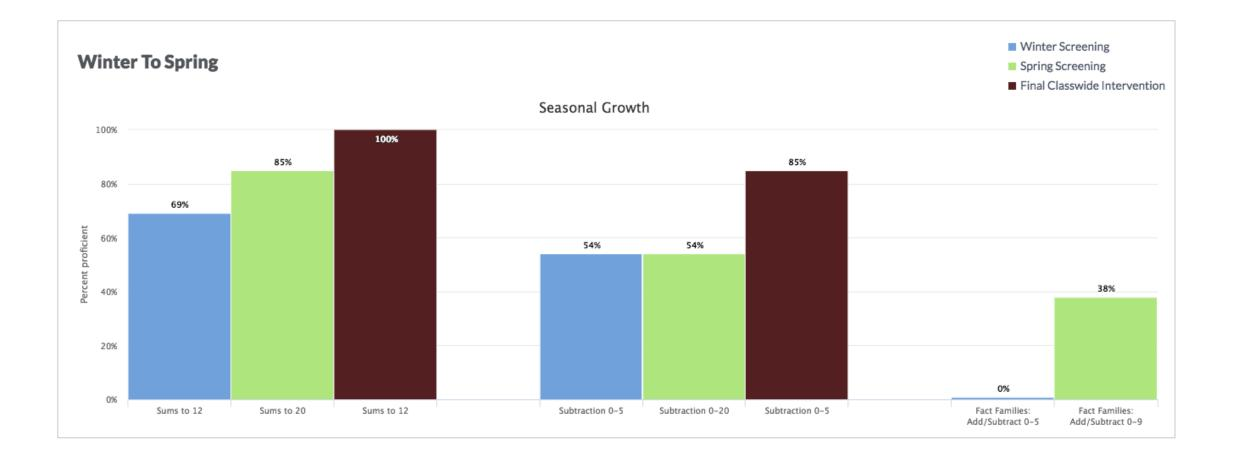
Teacher: Are students growing?



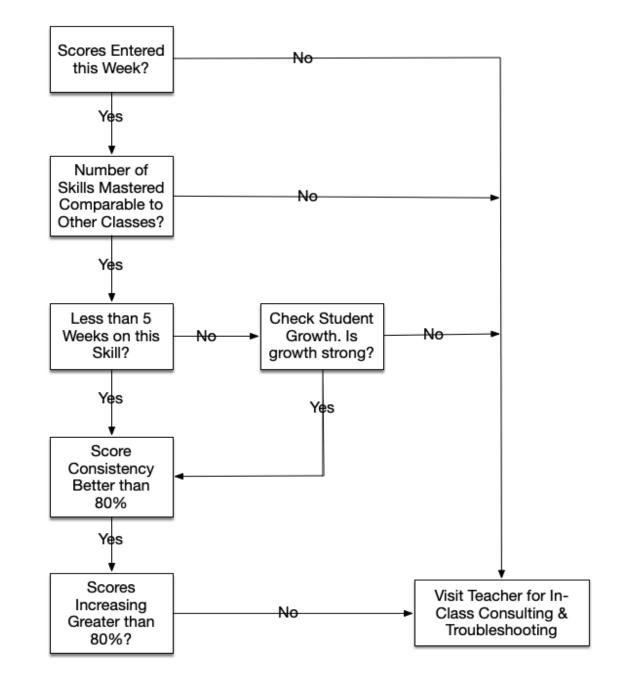


Teacher: Does growth transfer?





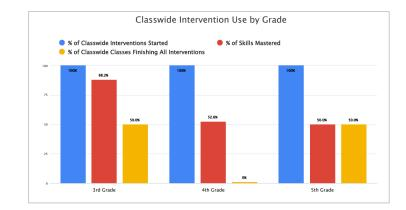
Instructional leaders & coaches feedback loop



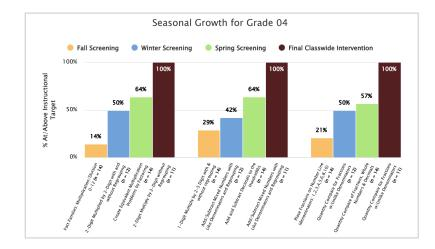
Built-in program evaluation

Uses the schools data to answer these questions in a graphical format

- What actions are underway?
- What are the results right now?
- Where is support needed?
- Are proximal indicators headed in the right direction?
- What are the barriers we can troubleshoot?



Individual Intervention use by Grade						
Grade	Individual Interventions Recommended	Individual Interventions Started	All Individual Interventions Completed	% of Scores Increasing		
3	3	3	0	100%		
4	5	4	1	100%		
5	1	1	0	N/A		





Ready to see how SpringMath drives math mastery?

Learn more or set up a demo at <u>springmath.org</u>